

ELEGANTLY DESIGNED | BRILLIANTLY ENGINEERED | EXCEPTIONALLY CRAFTED

Welcome





#### **ABOUT WOODPORT DOORS**

We build doors designed with you in mind. Our quality, craftsmanship and style ensure your door exceeds the standards you have come to know and expect from Woodport Doors.

Woodport prides itself in the skilled men and women that make our custom doors beautiful and strong. With our wide selection, you're sure to find one right for you.

What's more, our turnaround time is the fastest in the industry.

If you don't see what you're looking for in our standard offerings, you can always create a custom door of your own. We'll work with you to make sure the door is sized just right and created to meet your design criteria.

#### CONTENTS

Sticking Options	4
Door Specifications	5
Wood Species	6
Finish Options	7
Interior/Exterior Glass Options	88
Interior Doors	1C
French	10-1
Raised Panel	12-13
Flat Panel	14-15
Louver and Café	16-17
Miracle	18
Custom Options	19
Pre-hung	20
Barn	2 <sup>2</sup>
Exterior Glass Options	22
Glass Options	23
Glass Doors	24-25
Fire	26-27



Find online catalogs by visiting woodportdoors.com/catalogs.



#### STICKING OPTIONS

It's all in the details.
For the finishing
touches, pick and
choose the final details to
make your door unique.

#### Start with inspiration:

Whether it's art or architecture, furniture or fashion. We'll use what inspires you to make your dream door a reality.





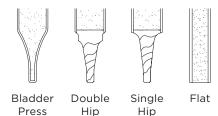
Design your door with Woodport's configurator at doorconfig.woodportdoors.com



#### PANEL PROFILES

The design of a door's panel adds a level of detail and polish to the overall feel of the door.

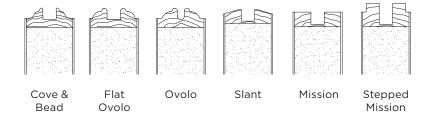
#### **OPTIONS**



#### STICKING PROFILES

Choose a profile that frames your panel and gives your door the proper edge.

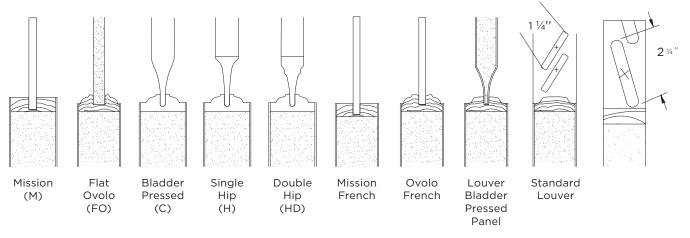
#### **OPTIONS**



#### **DOOR PROFILES**

Combine sticking and panel options to create the perfect style to fit your home or business.

#### **OPTIONS**



#### DOOR AND BI-FOLD SPECIFICATIONS

Below are Woodport's standard dimensions for door components, along with key facts on sizing and door configurations.

	RAISED AND FLAT PANEL		FRENCH
	Doors	Bi-folds	Doors
Door Thickness	1-3/8", 1-3/4"	1-3/8'', 1-3/4''	1-3/8'', 1-3/4''
Dimensions <sup>a</sup>			
Stiles	4-3/8" <sup>c</sup>	2-3/16"	4-3/8''
Top and Cross Rail	4-3/8''	4-3/8''	4-3/8''
Lock Rail <sup>e</sup>	7-5/8′′	7-5/8''	N/A
Bottom Rail	9-1/8"	8-1/8′′	9-1/8′′ <sup>d</sup>
Mullions	4-3/8''	N/A	1-1/8''
Standard Heights	6′8′′, 7′0′′, 7′6′′, 8′0′′	6′7′′, 6′11′′, 7′5′′, 7′11′′	See below for widths per design.
Standard Stile Dimensions <sup>sc</sup>	1'0", 1'2", 1'3", 1'4", 1'6", 1'8", 1'10", 2'0", 2'2", 2'4", 2'6", 2'8", 2'10", 3'0"	2'0", 2'6", 2'8", 3'0" (1/2" undersized)	See French Door standard widths per design

# Door solutions

Find more information at **woodportdoors.com** 

#### FRENCH DOOR STANDARD WIDTHS

All French doors meet ASTM safety requirements as required by most building codes. Glass is compression-fit into components.

In addition, each glass pane is individually wrapped with a plastic film to prevent scratches during finishing and delivery.

Full View: 1'6", 2'0", 2'4", 2'6", 2'8", 3'0" (Note: Not all glass available in full view.) TDL French: 1'6" - 5 lite; 2'0" - 9, 10 lite; 2'4", 2'6", 2'8", 2'10", 3'0" - 9, 10, 15 lite Faux French: 2'0" - 10 lite, 2'4", 2'6", 2'8", 3'0" - 15 lite Faux Prairie: 1'6" - 3 lite, 2'0', 2'4", 2'6", 2'8", 3'0" - 9 lite Etchedf: 2'0", 2'4", 2'6", 2'8", 3'0" (includes Wine, Pantry and Laundry) Half-lites<sup>9</sup>: 2'0", 2'4", 2'6", 2'8", 2'10", 3'0' (with lock rail) 12-lite with Panel<sup>9</sup>: 2'4", 2'6", 2'8", 2'10", 3'0" (with small 4-3/8" lock rail)

#### **SPECIFICATION NOTES:**

- a. Stile dimension is panel to edge.
- b. To maintain structural integrity, doors 1'10" or smaller have one column of panels removed. (e.g., 1'8" 4TH+ = 2 panels).
- c. Doors 1'4" and smaller have a 2-3'16" stile dimension width.
- d. Size shown is for standard 6'8" French door. Bottom rail is 13-1/8" for a 7'0' door; 11-5/8" for a 7'6" and 8'0" door.
- e. Certain door styles to not have lock rails.

Veneer faces may contain multiple flitches due to species and veneer machining limitations.

Dimensions are subject to engineering changes and product upgrades. Changes may occur at any time.

Plastic film is meant to be a protectant while shipping, it is not to be used as a preventative measure while door staining.

#### **WOOD SPECIES**

Woodport Doors prides itself on perfectly crafted doors, built with sustainable wood components.

Helpful Hint

To visualize a custom design, try our Configurator at

doorconfig.woodportdoors.com.

#### **FUNCTIONAL STYLE**

With 32 standard stain grade species and a primed paint grade option, Woodport Doors offers the flexibility to create the perfect door to fit your design. We can also procure custom wood species. Contact your sales person for details.

#### **WOOD OPTIONS**



#### **FINISH OPTIONS**

#### PREFINISH COLORS

Woodport offers five standard stain options. If you're looking for something custom, we can work with you to match any existing finish.

#### **STANDARD PREFINISH COLORS**



Colors will vary slightly based on natural wood characteristics and stain batches.



#### INTERIOR/EXTERIOR GLASS OPTIONS

A variety of glass options are available for interior and exterior doors, including custom etching. Personalize your door by making it one of a kind!

#### Helpful Hint


Take into consideration what your room will be used for when thinking of glass options.

PATTERN	PRIVACY LEVEL	LIGHT TRANSMISSION
Autumn	High	90%, 88%, 86%
Bamboo	High	87%, 84%
Flemish	Low	90%, 88%, 86%
Frit	High	N/A
Frost	Medium	N/A
Glue Chip	Medium	NPD
Master Carre	Medium	89%, 89%, 89%
Master Ligne	Medium	89%, 88%
Master Point	Medium	89%, 85%
Master Ray	Medium	85%, 85%
Morisco	High	NPD
Taffeta	Medium	90%
White Laminate	High	N/A

#### **GLASS DOORS**

Choose one of our standard door layouts or create your own panel and glass combination using any of our glass options.

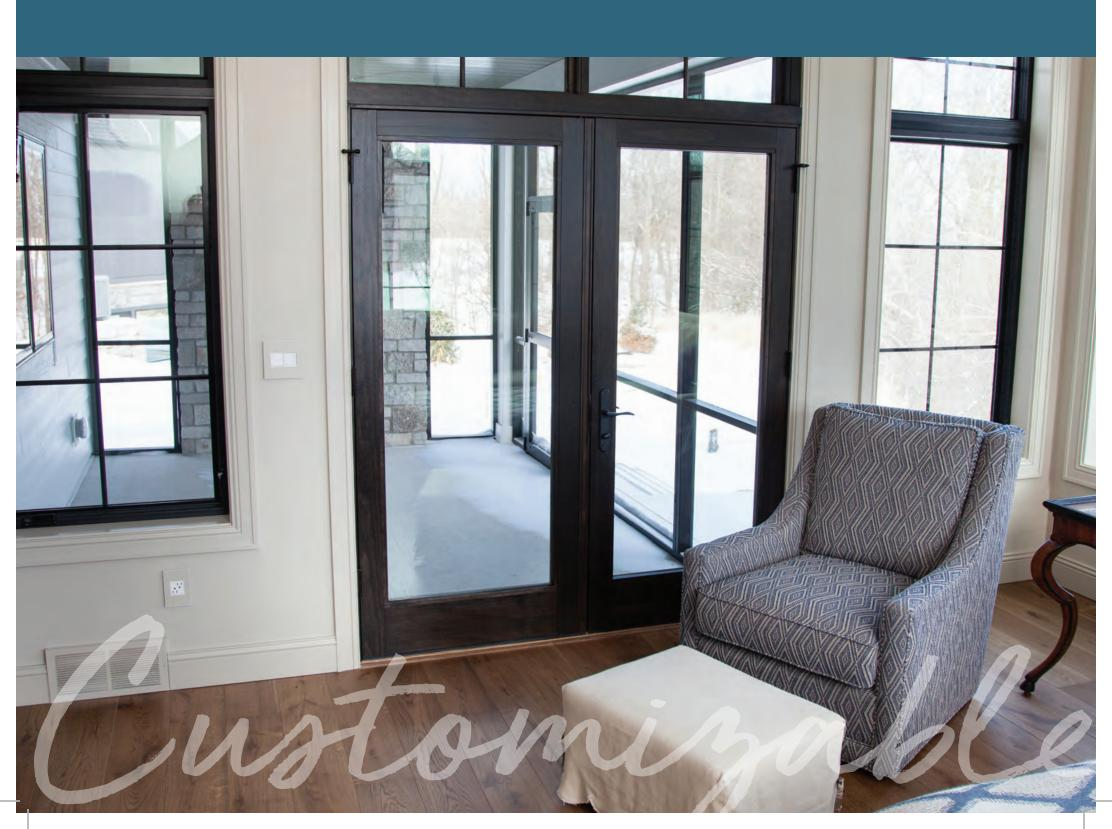
#### **GLASS OPTIONS**



To visualize a custom design, try our Configurator at doorconfig.woodportdoors.com.

<sup>\*</sup>Note: not every glass offering is available in full-view lengths\*

Woodport Doors reserves the right to modify and/or delete any of our glass options.



### French Doors

Well-designed and refined, French and decorative glass doors make for a fun, yet sophisticated atmosphere. Because French doors let in natural ambient light, you can brighten any room in your home. (Note: Not all glass available in full view.)



1 LITE OVER 1 PANEL RAISED, **SQUARE TOP** 1L1TC

Top rail options: Eyebrow, Arched, Square









10 LITE, **EYEBROW TOP** FFE

Top rail options: Eyebrow, Arched, Square









3/4 VIEW OVER 2 PANEL RAISED. **DOUBLE DOOR COMMON ARCH TOP** FVCA2TC

Top rail options: Eyebrow, Arched, Square









PATTERN         PRIVACY LEVEL         LIGHT TRANSMISSION           Autumn         High         90%, 88%, 86%           Bamboo         High         87%, 84%           Flemish         Low         90%, 88%, 86%           Frit         High         N/A           Frost         Medium         N/A           Glue Chip         Medium         NPD           Master Carre         Medium         89%, 89%, 89%           Master Ligne         Medium         89%, 88%           Master Point         Medium         85%, 85%           Morisco         High         NPD           Taffeta         Medium         90%           White         High         N/A			
Bamboo         High         87%, 84%           Flemish         Low         90%, 88%, 86%           Frit         High         N/A           Frost         Medium         N/A           Glue Chip         Medium         NPD           Master Carre         Medium         89%, 89%, 89%           Master Ligne         Medium         89%, 88%           Master Point         Medium         89%, 85%           Master Ray         Medium         85%, 85%           Morisco         High         NPD           Taffeta         Medium         90%           White         High         N/A	PATTERN		
Flemish         Low         90%, 88%, 86%           Frit         High         N/A           Frost         Medium         N/A           Glue Chip         Medium         NPD           Master Carre         Medium         89%, 89%, 89%           Master Ligne         Medium         89%, 88%           Master Point         Medium         89%, 85%           Master Ray         Medium         85%, 85%           Morisco         High         NPD           Taffeta         Medium         90%           White         High         N/A	Autumn	High	90%, 88%, 86%
Frit High N/A  Frost Medium N/A  Glue Chip Medium NPD  Master Carre Medium 89%, 89%, 89%  Master Ligne Medium 89%, 88%  Master Point Medium 89%, 85%  Master Ray Medium 85%, 85%  Morisco High NPD  Taffeta Medium 90%  White High N/A	Bamboo	High	87%, 84%
Frost Medium N/A  Glue Chip Medium NPD  Master Carre Medium 89%, 89%, 89%  Master Ligne Medium 89%, 88%  Master Point Medium 89%, 85%  Master Ray Medium 85%, 85%  Morisco High NPD  Taffeta Medium 90%  White High N/A	Flemish	Low	90%, 88%, 86%
Glue Chip Medium NPD  Master Carre Medium 89%, 89%, 89%  Master Ligne Medium 89%, 88%  Master Point Medium 89%, 85%  Master Ray Medium 85%, 85%  Morisco High NPD  Taffeta Medium 90%  White High N/A	Frit	High	N/A
Master Carre         Medium         89%, 89%, 89%           Master Ligne         Medium         89%, 88%           Master Point         Medium         89%, 85%           Master Ray         Medium         85%, 85%           Morisco         High         NPD           Taffeta         Medium         90%           White         High         N/A	Frost	Medium	N/A
Master Ligne         Medium         89%, 88%           Master Point         Medium         89%, 85%           Master Ray         Medium         85%, 85%           Morisco         High         NPD           Taffeta         Medium         90%           White         High         N/A	Glue Chip	Medium	NPD
Master Point         Medium         89%, 85%           Master Ray         Medium         85%, 85%           Morisco         High         NPD           Taffeta         Medium         90%           White         High         N/A	Master Carre	Medium	89%, 89%, 89%
Master Ray         Medium         85%, 85%           Morisco         High         NPD           Taffeta         Medium         90%           White         High         N/A	Master Ligne	Medium	89%, 88%
Morisco         High         NPD           Taffeta         Medium         90%           White         High         N/A	Master Point	Medium	89%, 85%
Taffeta Medium 90% White High N/A	Master Ray	Medium	85%, 85%
White High N/A	Morisco	High	NPD
	Taffeta	Medium	90%
		High	N/A



1 LITE OVER 1 PANEL RAISED, **ARCH TOP** 1LA1TC

Top rail options: Eyebrow, Arched, Square













DOOR: 15 LITE FRENCH, **SQUARE TOP** 

MPFF

SIDELITE: 5 EQUAL LITES

Top rail options: Arched, Square, Eyebrow









Sticking Profiles: Mission, Ovolo

Panel Profiles: Flat, Single Hip Raised, Double Hip Raised, Bladder Press Raised

See page 4 for more information.

Note: Not all glass available in full view












RAISED

#### Pre-hang Options Available for All Doors



Thickness options are 13/8" and 13/4"

#### French Arch Door

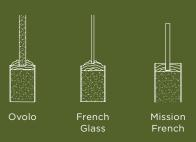






1LA-1TC








#### **DESIGNS AVAILABLE**

#### French Door


















True divided light and V-Groove patterns available: Slant, Stepped, Mission, Miracle, Cove, Ovolo



FFA-15



FFA-1TC



2LA-1TC

#### French Eyebrow Door







FFE-10



FBE-5

2LE-1TC

#### **INTERIOR DOORS**



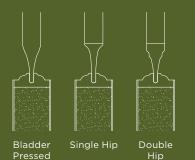
Thickness options are 13/4" and 13/4"







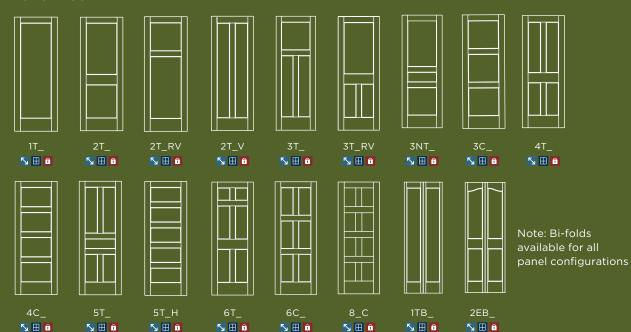
#### PROFILES AVAILABLE





#### **DESIGNS AVAILABLE**

#### Panel Door





Note: Arch and eyebrow available in all panel configurations

### Raised Panel Doors

Whether it's your kitchen, basement, bedroom or bath, wood panel doors are a basic necessity for any room. With Woodport Doors, basic becomes beautiful. Woodport Doors offers arched, eyebrow, flat, horizontal and contemporary styles. When you outfit your home with tasteful wood panel doors from Woodport Doors, you're sure to impress all your guests.



**3 PANEL RAISED ARCH TOP** 3AC

Sticking options: Square Mission, Stepped, Ovolo, Cove







2 PANEL RAISED **EYEBROW** 2EC

Sticking options: Square Mission, Stepped, Ovolo, Cove





6 PANEL RAISED **TRADITIONAL** 6TC

Sticking options: Square Mission, Stepped, Ovolo, Cove







4 PANEL RAISED **TRADITIONAL** 4TC

Sticking options: Square Mission, Stepped, Ovolo, Cove









**3 PANEL REVERSE RAISED** 3TCRV

Sticking options: Square Mission, Stepped, Ovolo, Cove







2 PANEL RAISED **ARCH TOP** 2AC

Sticking options: Square Mission, Stepped, Ovolo, Cove









**5 PANEL RAISED** TRADITIONAL 5AC

Sticking options: Square Mission, Stepped, Ovolo, Cove





**3 PANEL RAISED SQUARE** TOP BLADDER PRESSED 3CC

Sticking options: Square Mission, Stepped, Ovolo, Cove







### Flat Panel Doors

Whether it's your kitchen, basement, bedroom or bath, wood panel doors are a basic necessity for any room. With Woodport Doors, basic becomes beautiful. Woodport Doors offers arched, eyebrow, flat, horizontal and contemporary styles. When you outfit your home with tasteful wood panel doors from Woodport Doors, you're sure to impress all your guests.



**DOUGLAS FIR** 6TM

Sticking options: Square Mission, French, Ovolo





KNOTTY ALDER 4TM

Sticking options: Square Mission, French, Ovolo





**MAPLE** 3TM

Sticking options: Square Mission, French, Ovolo





**CHERRY** 2AF

Sticking options: Square Mission, French, Ovolo









3 LITE CONTEMPORARY 3CC

Sticking options: Square Mission, French, Ovolo









4 LITE CONTEMPORARY 4LCM-FRIT3

Sticking options: Square Mission, French, Ovolo







5 LITE CONTEMPORARY

5LCM-FRIT3

Sticking options: Square Mission, French, Ovolo







Door options available

Sticking Profiles: Mission, Ovolo

Panel Profiles: Flat, Single Hip Raised, Double Hip Raised, Bladder Press Raised

See page 4 for more information.

#### Pre-hang Options Available for All Doors




Thickness options are 13/4" and 13/4"





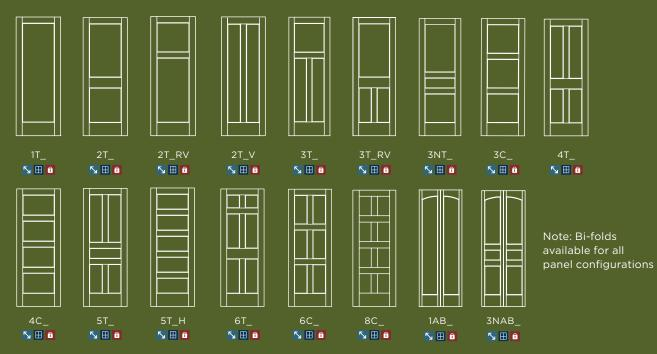


#### PROFILES AVAILABLE





#### **DESIGNS AVAILABLE**



Note: Arch and eyebrow available in all panel configurations

#### **INTERIOR DOORS**



Thickness options are 13/8" and 13/4"





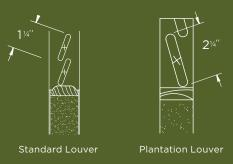









#### PROFILES AVAILABLE




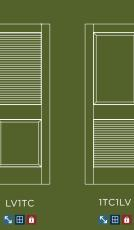



#### **DESIGNS AVAILABLE**

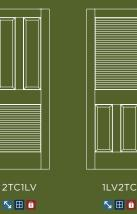
#### Louvers

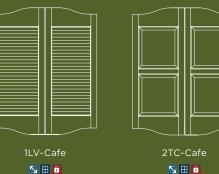

















### Louver and Café Doors

Lighten the mood of any room with cafe, louver or bi-fold doors from Woodport. Well-fashioned as pantry, closet or laundry room doors, they can be customized to create the look and feel you desire. Standard and Plantation Louver doors available.

#### **DOOR STYLES**



FULL LOUVER. **SQUARE TOP** 1LV

Sticking options: Louver









LOUVER OVER LOUVER, SQUARE TOP

Sticking options: Louver









LOUVER OVER TWO PANEL RAISED, **SQUARE TOP** 1LV2TC

Sticking options: Flat, Single Hip Raised, Double Hip Raised. Bladder Press Raised







LOUVER OVER ONE PANEL RAISED, **SQUARE TOP** 1LV1TC

Sticking options: Flat, Single Hip Raised, Double Hip Raised, Bladder Press Raised









FULL LOUVER. **PLANTATION** LVP

Sticking options: Louver









**FULL LOUVER** CAFÉ, SCROLL TOP 1LV-CAFÉ\*

Sticking options: Louver









2 PANEL CAFÉ, SCROLL TOP 2TC-CAFÉ\*

Sticking options: Flat, Single Hip Raised, Double Hip Raised, Bladder Press Raised







<sup>\*</sup>Scroll top curvatures may vary.

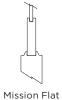
### Miracle Doors

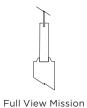
This vintage 1920's - 1930's door is constructed with a panel clamped into a wrap around moulding, which is clamped into the stile and rails of the door.

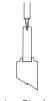
#### **PROFILE DESIGNS**

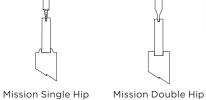














Paine Door Company, 1920s



OAK 1 PANEL



**CLEAR PINE** 2 PANEL



MDF PRIMED 1 PANEL



3 PANEL CONTEMPORARY



Woodport Doors leads the industry in manufacturing this elegant door-within-adoor design to the original specifications.

### Custom Door Options

Take advantage of our expertise and work with us to design a door for that "special" place in your home. See a few examples below of our original craftsmanship.



CONTEMPORARY

4LCM

Sticking options: French, Mission, Ovolo



CONTEMPORARY

11LCM

Sticking options:

French, Mission, Ovolo, Step

















LADDER

13RSM

Sticking options:



H-LADDER

1L3VRSM

Sticking options: Mission















#### PRE-HUNG DOORS



## Pre-hung Doors With a variety of options and sizes to choose

With a variety of options and sizes to choose from, Woodport's Pre-hung Units make installation an easy process. All doors are available pre-hung and prefinished.



5TC



1L2TMRV-2FVSL



10RM



H3TM

### Barn Doors

Transform any door into a barn door. Our barn doors create a timeless style that adds a unique, vintage feel to your home. Both 6' and 8' tracks are in stock, in matte black and stainless steel finishes. Custom tracks are also available for special order.





#### **DOOR STYLES**








WW-BUCK



#### **EXTERIOR GLASS OPTIONS**



### Exterior Glass Doors

We have many glass options available. If you don't see your design here or online at WoodportDoors.com, contact our friendly customer service department at 715-526-7742.



#### **ARTISAN**

Sticking options: Square Mission, French, Ovolo







#### **EVERTON**

Sticking options: Square Mission, French, Ovolo







#### STAR

Sticking options: Square Mission, French, Ovolo







#### **HARLOW**

Sticking options: Square Mission, French, Ovolo







#### CANTERBURY

Sticking options: Square Mission, French, Ovolo







#### ROYSTON

Sticking options: Square Mission, French, Ovolo









#### **PINEHURST**

Sticking options: Square Mission, French, Ovolo









#### WATERTON

Sticking options: Square Mission, French, Ovolo







### Glass Doors

When looking for an entry door that will make a statement it is important to have two things - style and stability. Woodport Doors are made of the finest wood materials. With over 40 species to choose from, your exterior door will that the look you have been seeking.



9 LITE OVER TWO PANEL EXT 9L2TC

Top rail options: Square, Arch, Eyebrow





**3 LITE OVER TWO** PANEL FLAT EXT 3L2TCRV

Top rail options: Square, Arch, Eyebrow





1 LITE OVER TWO PLANEL FLAT EXT

1L2TMRV-2FVSL

Top rail options: Square, Arch, Eyebrow









EXTERIOR, FULL VIEW OVER 1 PANEL RAISED. **SQUARE TOP** FV1TC





**EXTERIOR 1** LITE OVER 2 PANEL RAISED. **SQUARE TOP** 1L2TC-EXT





DOOR: **EXTERIOR 6** PANEL FLAT. **SQUARE TOP** 6L2TMRV-EXT

SIDELITE: EXTERIOR, 2 LITE OVER 1 PANEL FLAT. **SQUARE TOP** 2L1TM-EXT















#### Pre-hang Options Available for All Doors



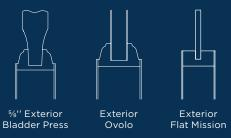
Thickness options are 13/4" and 21/4"

EXTERIOR, 9 LITE OVER 2 PANEL RAISED, SQUARE TOP 9L2TC

**Top rail options:** Arched, Square



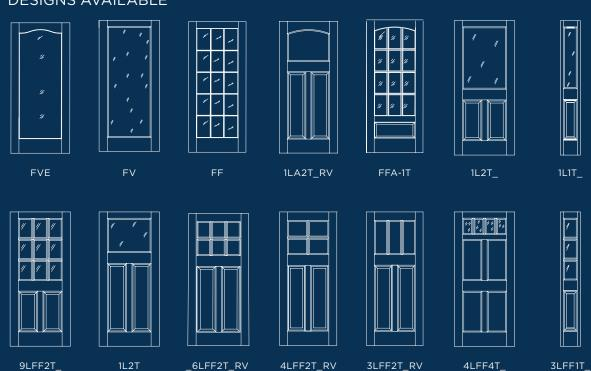
#### **PROFILES AVAILABLE**



# Standard options

TO CHOOSE FROM —

#### **DESIGNS AVAILABLE**



More options available!

#### **EXTERIOR/FIRE RATED OPTIONS**

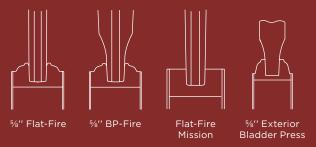


Thickness options are  $1\frac{3}{4}$ " and  $2\frac{1}{4}$ "

3 PANEL TRADITIONAL

**Top rail options:** Arched, Square

#### PROFILES AVAILABLE



5T\_H

S H ô

S ⊞ û

6T\_

<u>~</u> ⊞ 🙃



#### woodportdoors.com/door-type/fire-door

3CA\_

<u>~</u> ⊞ 🙃

#### **DESIGNS AVAILABLE**

All interior designs available in exterior and fire rated options.



**S**⊞ û

8C\_

**№ ⊞ û** 

**S**⊞ â

Note: Arch and eyebrow available in all panel configurations.

Single and Double hip panel options, NOT available in fire rated doors

#### SAFETY AND STYLE

When looking for a fire door that will make a statement, it is important to have three things - style, stability and safety. Our fire doors are available in a variety of wood species and built to comply with major code requirements for 20-minute fire safety classification. Twenty minute frames are available with fire door purchase.



**DOUGLAS FIR** 6TM

Sticking options: Square Mission, French, Ovolo









**MAPLE** 3ТМ

Sticking options: Square Mission,

French, Ovolo







PINE 2AMV

Sticking options: Square Mission, French, Ovolo





TULIP POPLAR 3EMRV

Sticking options: Square Mission, French, Ovolo







WALNUT

2AC

Sticking options: Square Mission, French, Ovolo









RED OAK

3CC

Sticking options: Square Mission, French, Ovolo











WHITE POPLAR

3TM

Sticking options: Square Mission, French, Ovolo










Woodport fire doors are available in a variety of wood species and comply with building requirements for 20-minute fire safety.





Try our Configurator to visualize a custom design: doorconfig.woodportdoors.com



Find warranty and care information at: woodportdoors.com/warranty



View our live inventory feed at: woodportdoors.com/stock.php



woodport

1275 Industrial Drive Shawano, WI 54166 Phone: (715) 526-2146 woodportdoors.com